CROSSRIDE DISC 11 INTL



Use: use only on a Cross-country or Cross-mountain MTB fitted with disc brakes. Any other use (such as on a tandem, road bike, cyclo-cross bike, free-ride or downhill bike...) is highly inadvisable, is the sole responsibility of the user and voids the Mavic warranty.

Recommended maximum weight of the cyclist and equipment: 85 kg.

WHEEL WEIGHT WITHOUT QUICK-RELEASE **SKEWER AND WITHOUT ADAPTER**

Front 1020 g Rear:

WHEEL REFERENCES

STANDARD INT

127 091 10 Front 127 092 13 Rear: Pair: 127 093 14

RIMS

SALES REFERENCES:

Front and rear:

120 216 15



Ø VALVE HOLE

Ø: 8.5 mm with 6.5 mm valve adapter Length: ≥ 32 mm

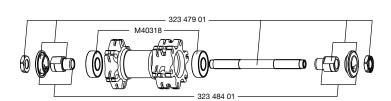
RECOMMENDED TIRE WIDTH AND PRESSURE

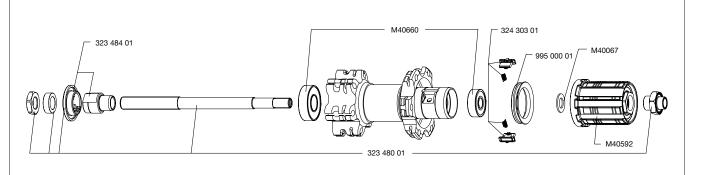
Dimensions: Ø 26" ETRTO 559 x 19C

Recommended tire width: 1.5 to 2.3

HUBS

MAINTENANCE: Clean with a dry cloth or soapy water if necessary. Do not use a high-pressure washer.





REFERENCES AND

LENGTHS:

Front and rear:

996 875 01, length 261 mm (per 12, with nipples)

WHEEL BUILDING

FEATURES:

Black steel straight pull spokes with Self-Lock system and conventional spoke nipples

LACING PATTERN:

Front and rear: 2-cross lacing on both sides

TENSION:

Front: 100 to 120 kg Rear drive side: 120 to 140 kg

ACCESSORIES

WHEELS SUPPLIED WITH:

- BR 101 front quick release: M40350 BR 101 rear quick release: M40351
- Rim tape 559x20x0.6
- Wheel user guide

MAINTENANCE

Replacing the front axle and bearings Replacing the rear axle Maintaining and replacing the free wheel mechanism Replacing the rear bearings

Replacing a spoke Replacing the front rim Replacing the rear rim

See 2004 TM, page 19 See 2004 TM, page 20 See 2004 TM, page 21 See 2004 TM, page 22

See 2004 TM, page 25 See 2009 TM, page 38 See 2009 TM, page 39

Refer to the website for quick and convenient access to information: www.tech-mavic.com



Use: use only on a Cross-country or Cross-mountain MTB fitted with disc brakes. Any other use (such as on a tandem, road bike, cyclo-cross bike, free-ride or downhill bike...) is highly inadvisable, is the sole responsibility of the user and voids the Mavic warranty.

Recommended maximum weight of the cyclist and equipment: 85 kg.

WHEEL WEIGHT WITHOUT QUICK-RELEASE **SKEWER AND WITHOUT ADAPTER**

Front 1020 g Rear:

WHEEL REFERENCES

CENTER LOCK

127 088 10 Front 127 089 13 Rear: Pair: 127 090 14

RIMS

SALES REFERENCES:

Front and rear:

120 216 15

Ø VALVE HOLE

Ø: 8.5 mm with 6.5 mm valve adapter Length: ≥ 32 mm

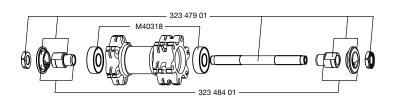
RECOMMENDED TIRE WIDTH AND PRESSURE

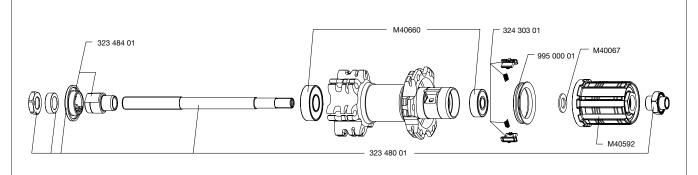
Dimensions: Ø 26" ETRTO 559 x 19C

Recommended tire width: 1.5 to 2.3

HUBS

MAINTENANCE: Clean with a dry cloth or soapy water if necessary. Do not use a high-pressure washer.





REFERENCES AND

LENGTHS:

Front and rear:

996 875 01, length 261 mm (per 12, with nipples)

WHEEL BUILDING

FEATURES:

Black steel straight pull spokes with Self-Lock system and conventional spoke nipples

LACING PATTERN:

Front and rear: 2-cross lacing on both sides

TENSION:

Front: 100 to 120 kg Rear drive side: 120 to 140 kg

ACCESSORIES

WHEELS SUPPLIED WITH:

- BR 101 front quick release: M40350
- BR 101 rear quick release: M40351
- Rim tape 559x20x0.6
- Wheel user guide

MAINTENANCE

Replacing the front axle and bearings Replacing the rear axle

Maintaining and replacing the free wheel mechanism Replacing the rear bearings

Replacing a spoke Replacing the front rim Replacing the rear rim

See 2004 TM, page 19 See 2004 TM, page 20 See 2004 TM, page 21 See 2004 TM, page 22 See 2004 TM, page 25

See 2009 TM, page 38 See 2009 TM, page 39

Refer to the website for quick and convenient access to information: www.tech-mavic.com